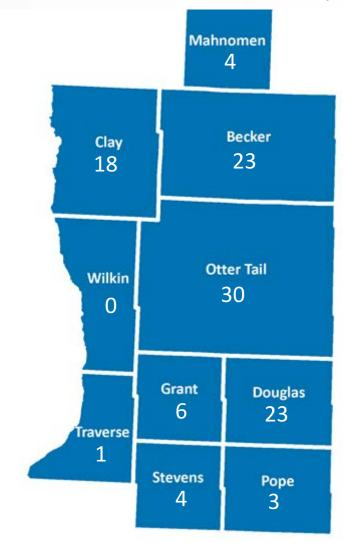


## West Central Minnesota Regional Crash Data

April 12, 2018

#### West Central MN Fatalities, 2013-2017\*

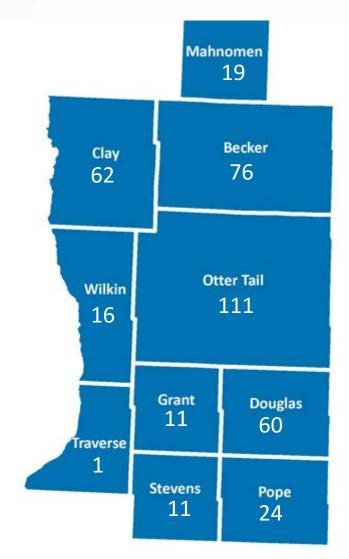


Region Totals	
2013	23
2014	20
2015	17
2016	21
2017*	31



### West Central MN Serious Injuries, 2013-

2017\*

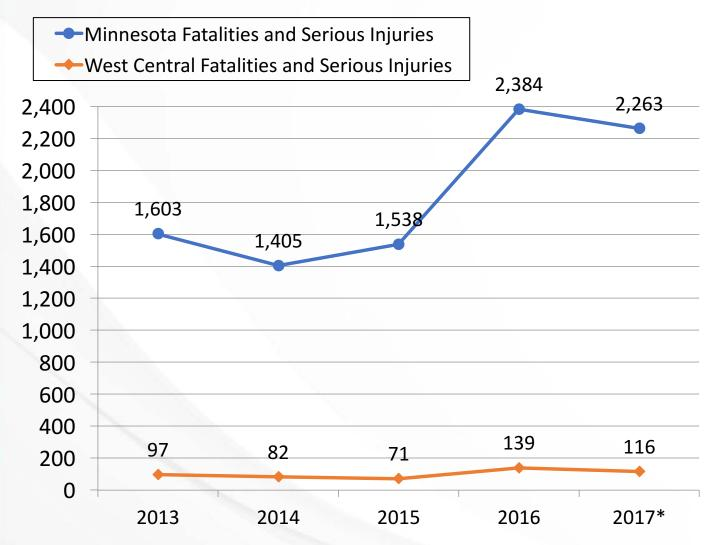


Region Totals	
2013	74
2014	62
2015	54
2016	118
2017*	85

Note: New injury definitions were introduced in MNCrash beginning in 2016 to align with national standard definitions.



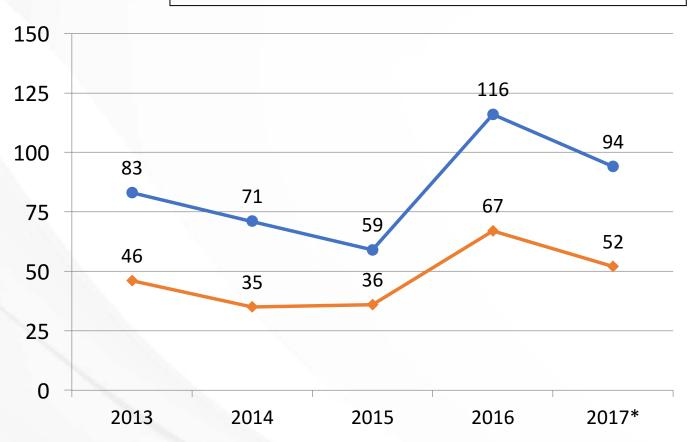
#### Traffic Fatalities and Serious Injuries





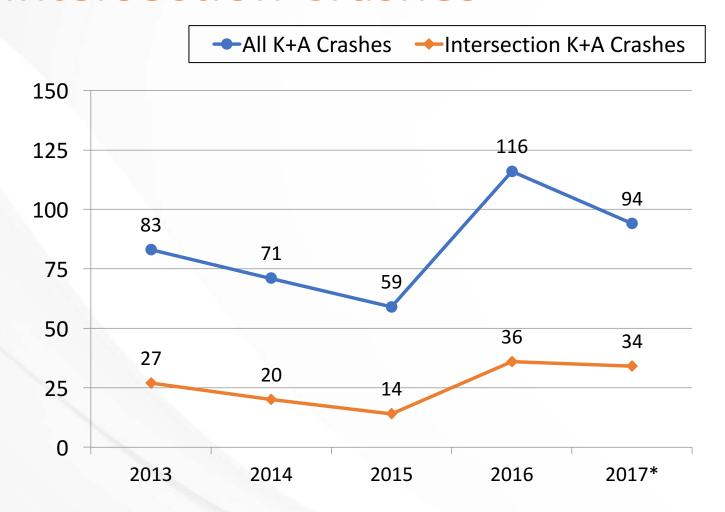
### Lane Departure Crashes

→All K+A Crashes → Lane Departure K+A Crashes



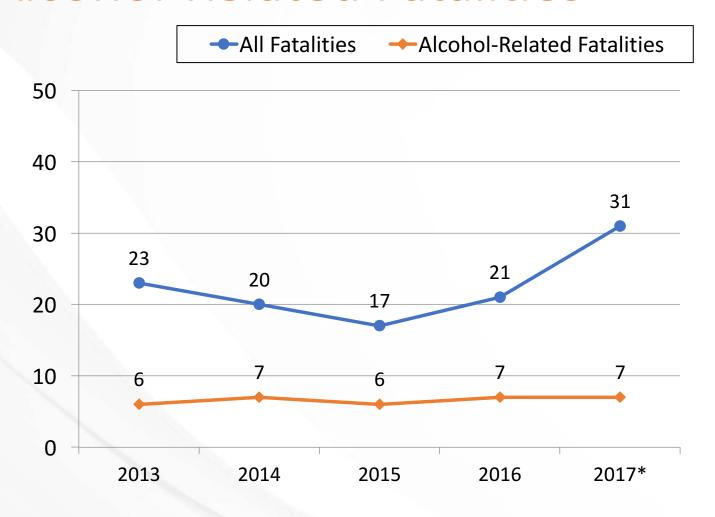


#### **Intersection Crashes**



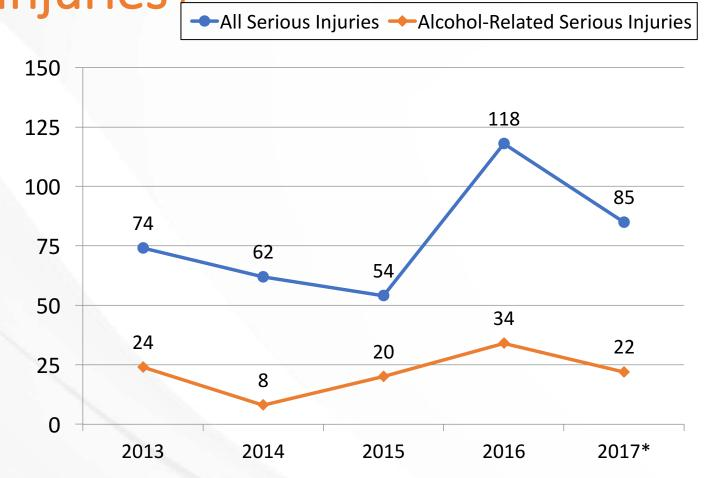


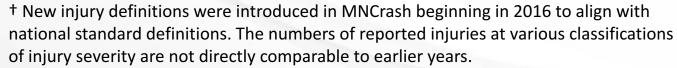
#### **Alcohol-Related Fatalities**





# Alcohol-Related Serious Injuries†





<sup>\* 2017</sup> data are preliminary



## Alcohol-Related Target Audience

#### Who?

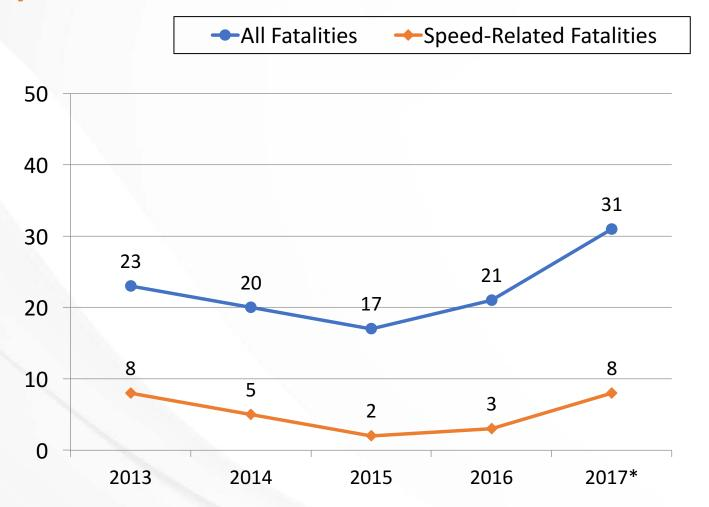
- Young adults (age 21-35)—52% of alcohol-related fatalities
- Men—82% of alcohol-related fatalities

#### When?

- 7 PM 3 AM
- Weekends (Friday, Saturday, and Sunday)

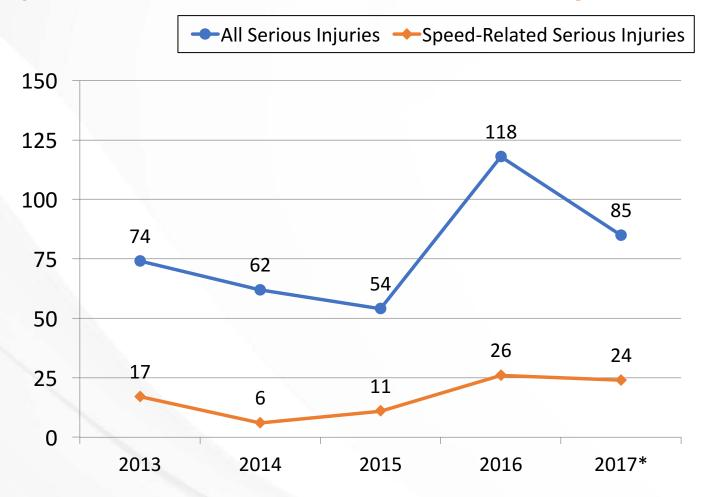



## Speed-Related Fatalities





## Speed-Related Serious Injuries†





<sup>\* 2017</sup> data are preliminary



## Speed-Related Target Audience

#### Who?

- Teens and young adults (age 16-30) make up almost half of fatalities and serious injuries
- Men—71% of fatalities and serious injuries

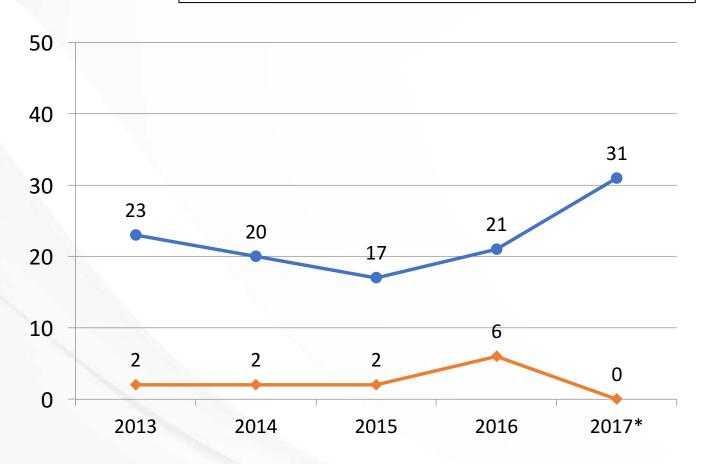
#### When?

- Evening and night—almost half occurred between
  6 PM and 3 AM
- Weekends (Friday, Saturday, and Sunday)



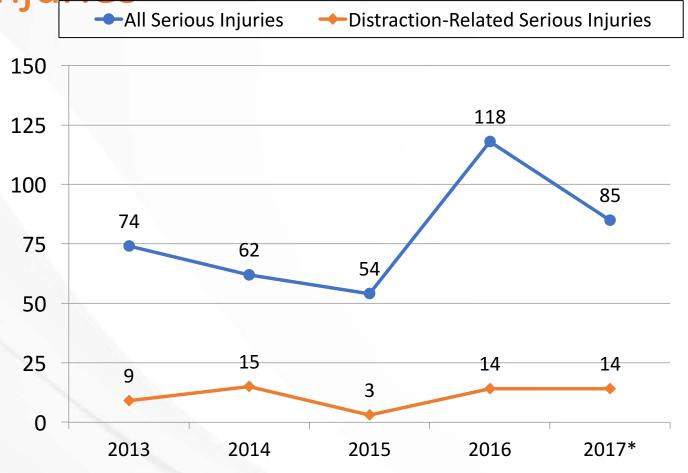
#### Distraction-Related Fatalities

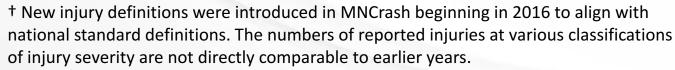
→All Fatalities → Distraction-Related Fatalities





Distraction-Related Serious Injuries†





<sup>\* 2017</sup> data are preliminary



# Distraction-Related Target Audience

#### Who?

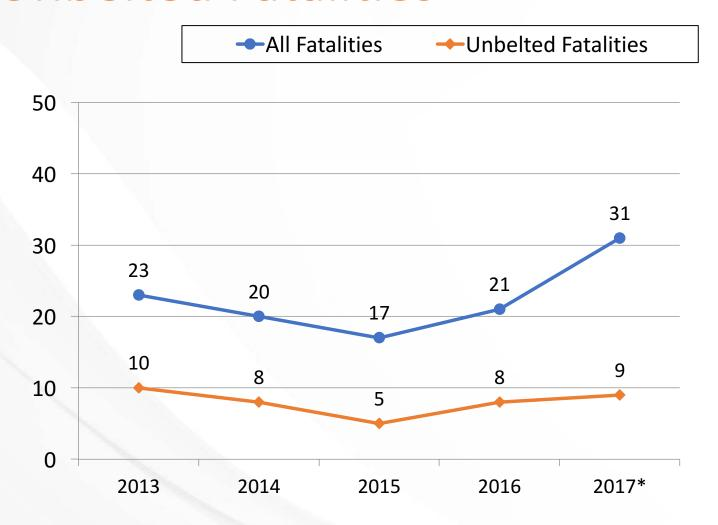
- Teens and young adults (age 16-30)—43% of fatalities and serious injuries
- Men—63% of fatalities and serious injuries

#### When?

Afternoon and evenings (2PM – 10PM)

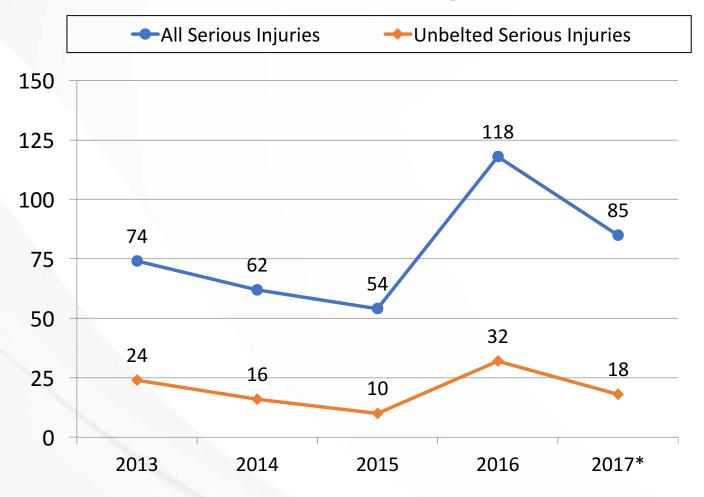


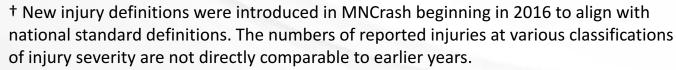
### **Unbelted Fatalities**





## Unbelted Serious Injuries†





<sup>\* 2017</sup> data are preliminary



## Seat Belt Target Audience

#### Who?

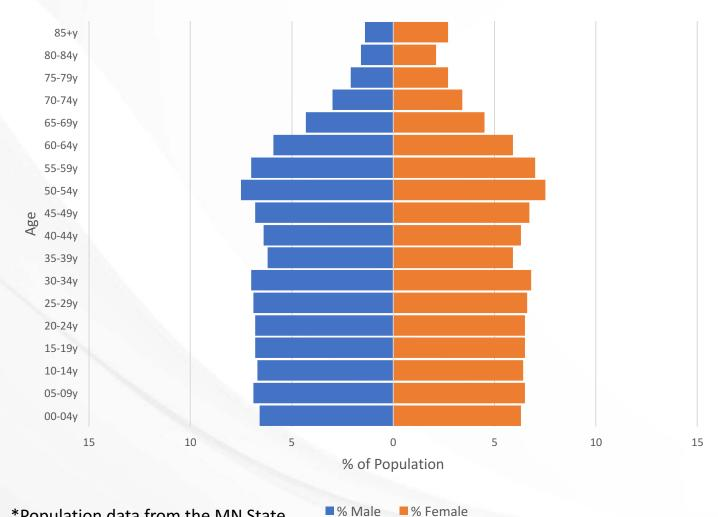
- Teens and young adults (age 16-35) make up more than half of fatalities and serious injuries
- Men account for 71% of fatalities and serious injuries

#### When?

- Afternoon (12PM 4PM) and overnight (11PM 3AM)
- Friday and Saturday—34% of fatalities and serious injuries



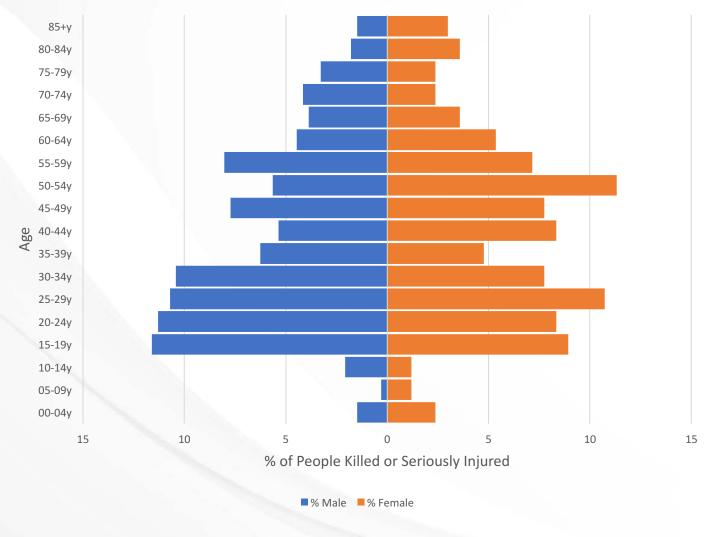
#### Population of Minnesota, 2015\*





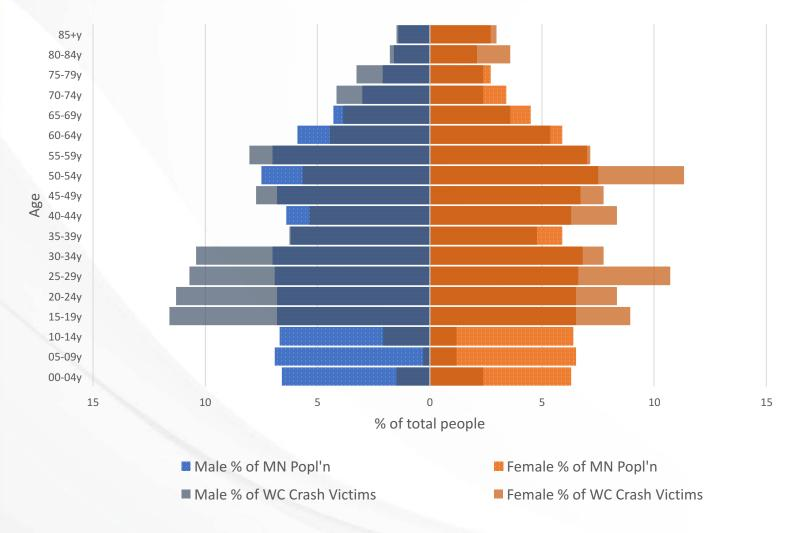
\*Population data from the MN State Demographic Center

## People Killed or Seriously Injured – West Central Region 2013-2017\*





## MN Population and West Central Crash Victims, 2013-2017\*





# West Central Minnesota Key Findings

- Compared to 2016, fatalities were up but serious injuries were down in 2017
- The "Big Four" remain a challenge
  - Impairment
  - Distraction
  - Seat belt use
  - Speed
- Teens and young adults continue to be overrepresented in crashes



#### **Additional Resources**

- Minnesota Toward Zero Deaths
  - www.MinnesotaTZD.org
- Strategic Highway Safety Plan
  - www.mndot.gov/TrafficEng/Safety/SHSP
- Minnesota Crash Facts
  - https://dps.mn.gov/Divisions/OTS

