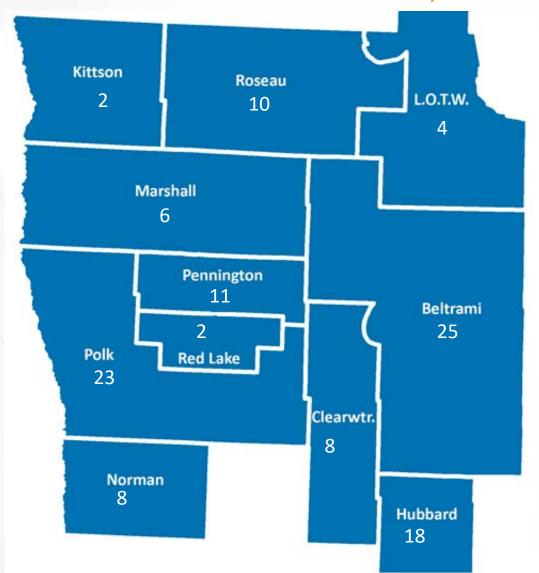


## Northwest Minnesota Regional Crash Data

May 23, 2018

### Northwest MN Fatalities, 2013-2017\*

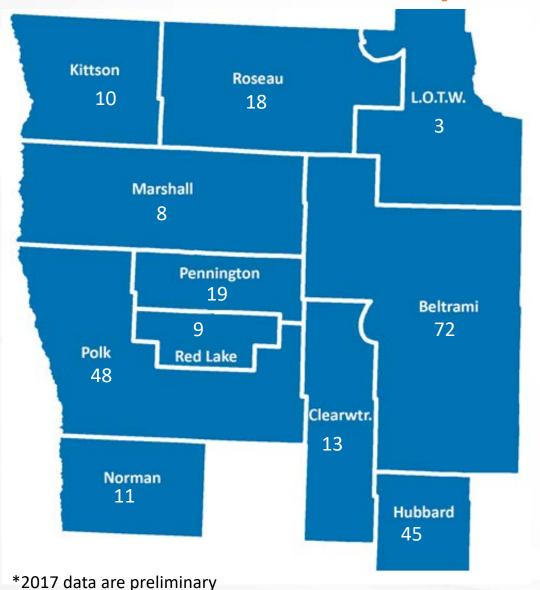


Region Totals	
2013	23
2014	23
2015	22
2016	29
2017*	20



\*2017 data are preliminary

### Northwest MN Serious Injuries, 2013-2017\*

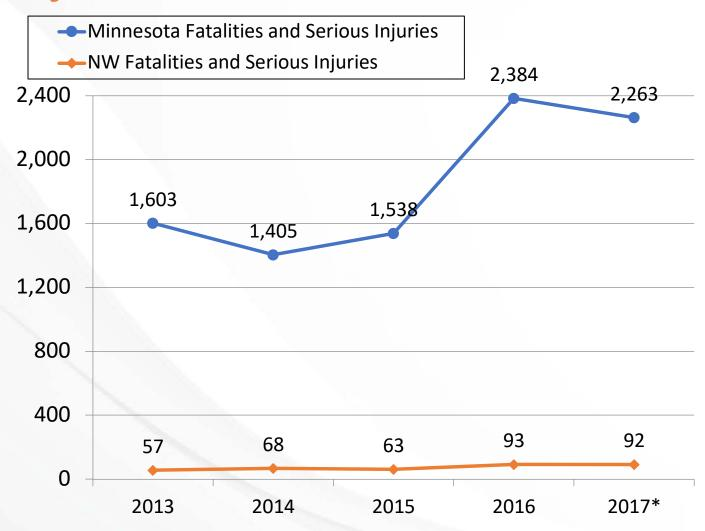


Region Totals	
2013	34
2014	45
2015	41
2016	64
2017*	72

Note: New injury definitions were introduced in MNCrash beginning in 2016 to align with national standard definitions.



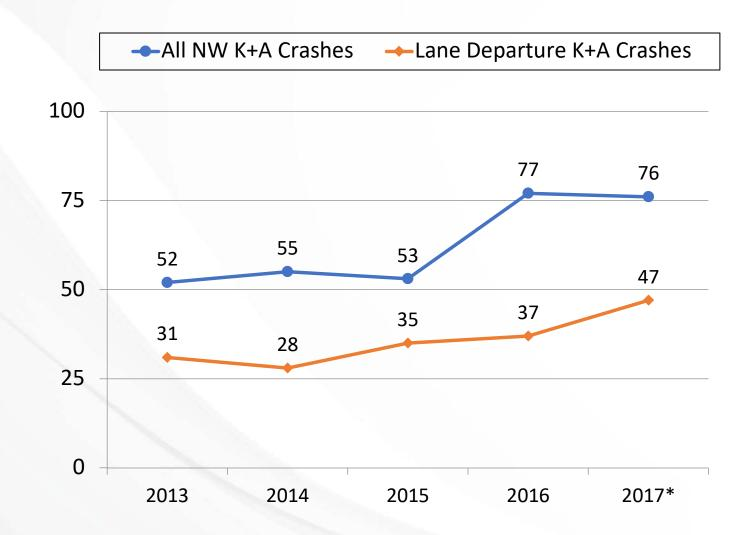
# Statewide Fatalities and Serious Injuries





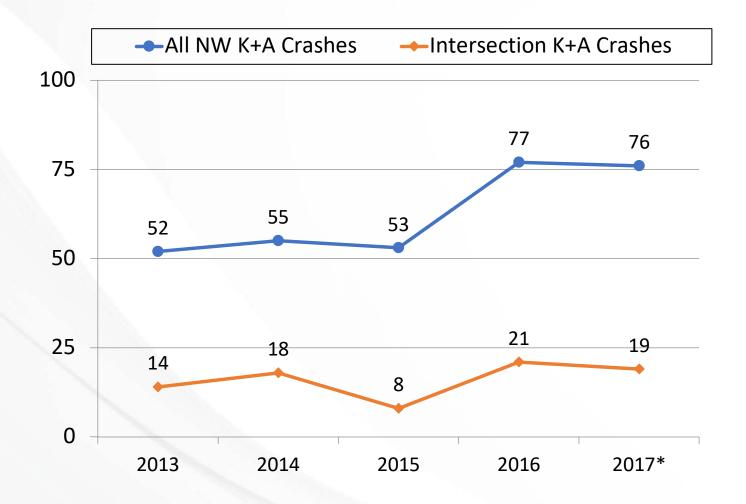
\*2017 data are preliminary

### Northwest Lane Departure Crashes



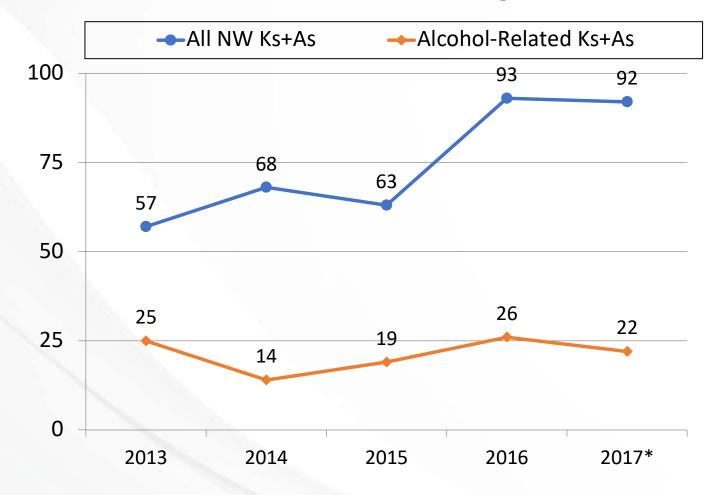


### **Northwest Intersection Crashes**





# Northwest Alcohol-Related Fatalities and Serious Injuries





## Alcohol-Related Target Audience

#### Who?

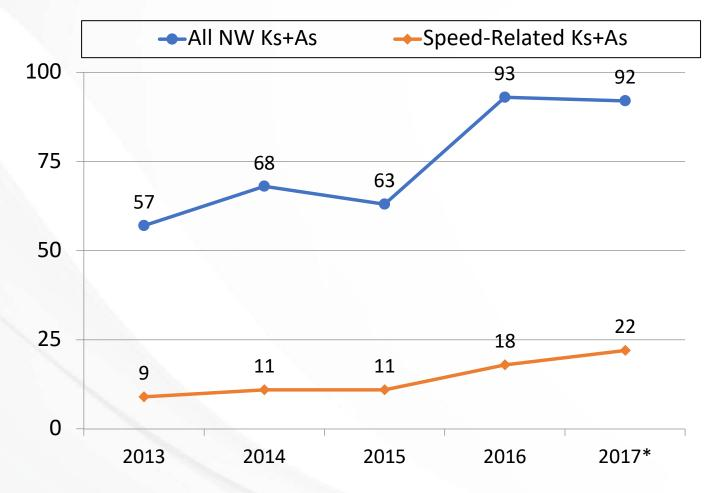
- Young adults (age 21 35)
- Men

#### When?

- Overnight (10 PM 6 AM)
- Weekends (Saturday and Sunday)



# Northwest Speed-Related Fatalities and Serious Injuries





## Speed-Related Target Audience

### Who?

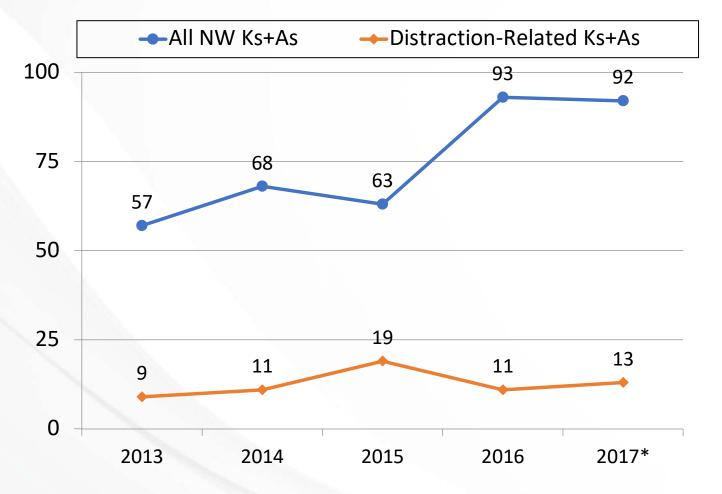
- Teens and young adults (age 16 30)
- Both men and women

#### When?

Evening and late night (6 PM – 2 AM)



# Northwest Distraction-Related Fatalities and Serious Injuries





## Distraction-Related Target Audience

#### Who?

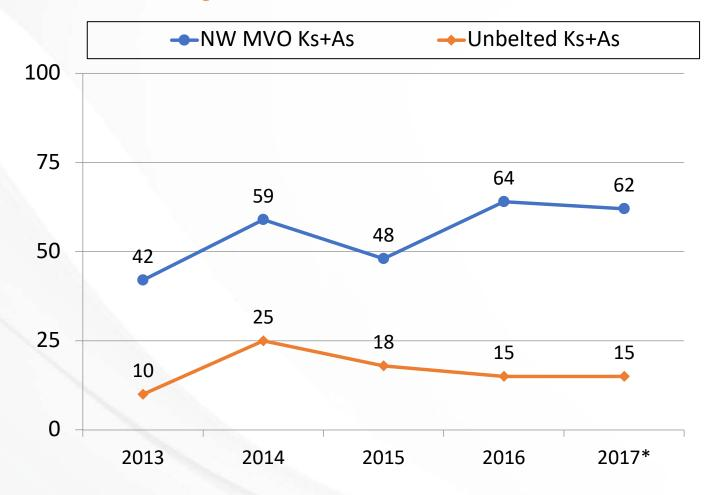
- Teens and young adults (age 16 35)
- Women

#### When?

- Daytime hours (7 AM 5 PM)
- Weekdays (Monday Thursday)



# Northwest Unbelted Fatalities and Serious Injuries





## Seat Belt Target Audience

### Who?

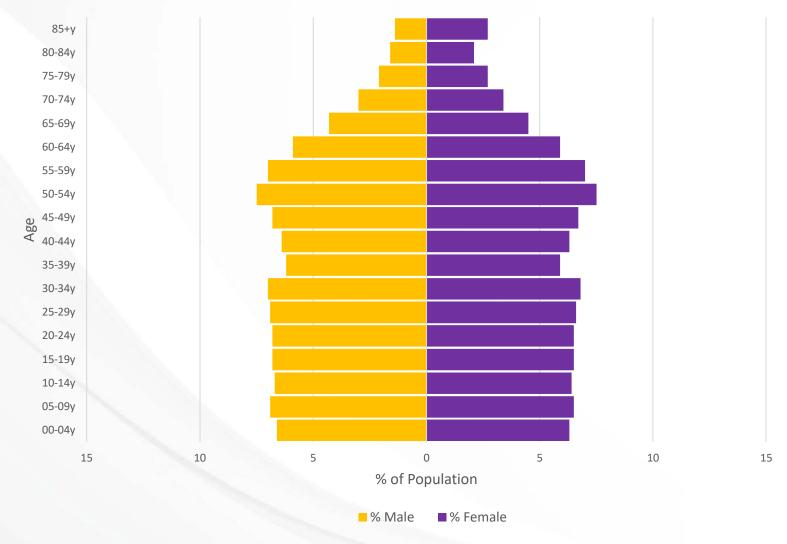
- Teens and young adults (age 16 25)
- Both men and women

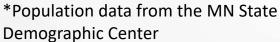
#### When?

Overnight (10PM – 5AM)

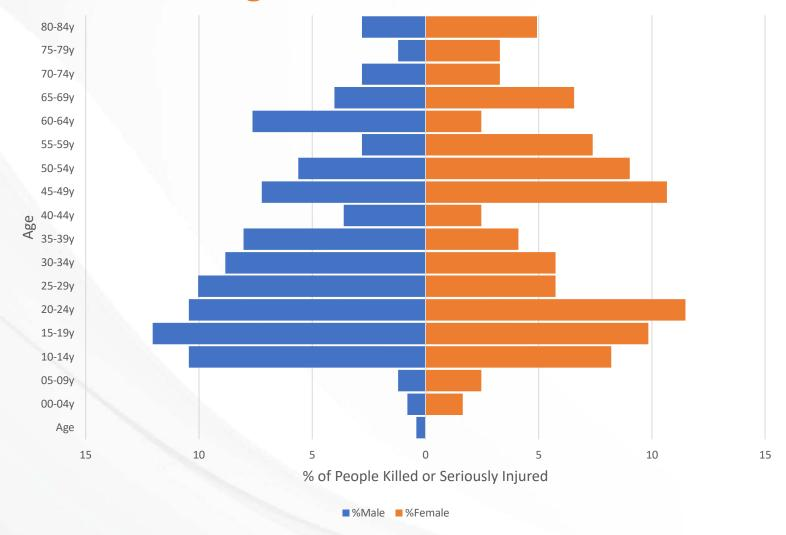


### Population of Minnesota, 2015\*



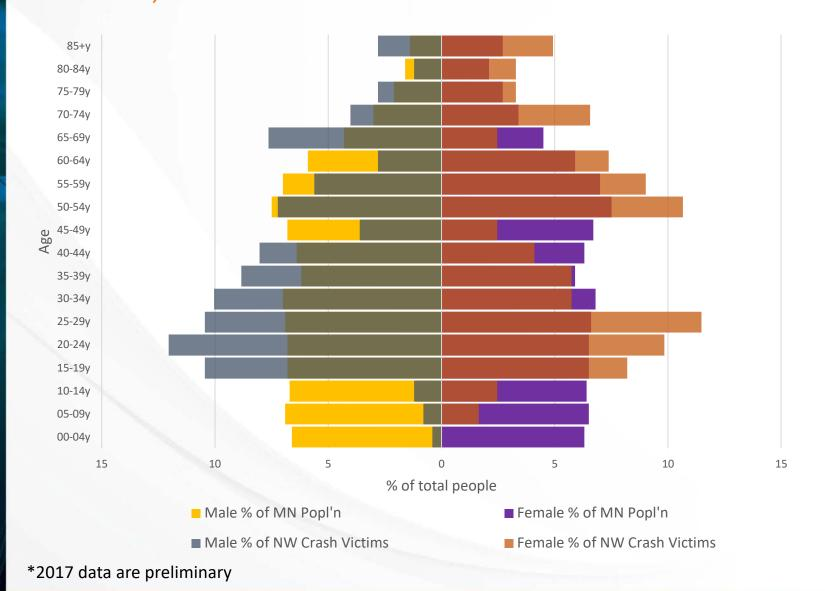


## People Killed or Seriously Injured – Northwest Region 2013-2017\*





## MN Population and Northwest Region Crash Victims, 2013-2017\*





## Northwest Minnesota Key Findings

- Compared to 2016, fatalities were down but serious injuries were up in 2017
- The "Big Four" remain a challenge
  - Impairment
  - Distraction
  - Seat belt use
  - Speed
- Teens and young adults continue to be overrepresented in crashes



### **Additional Resources**

- Minnesota Toward Zero Deaths
  - www.MinnesotaTZD.org
- Strategic Highway Safety Plan
  - www.mndot.gov/TrafficEng/Safety/SHSP
- Minnesota Crash Facts
  - https://dps.mn.gov/Divisions/OTS

